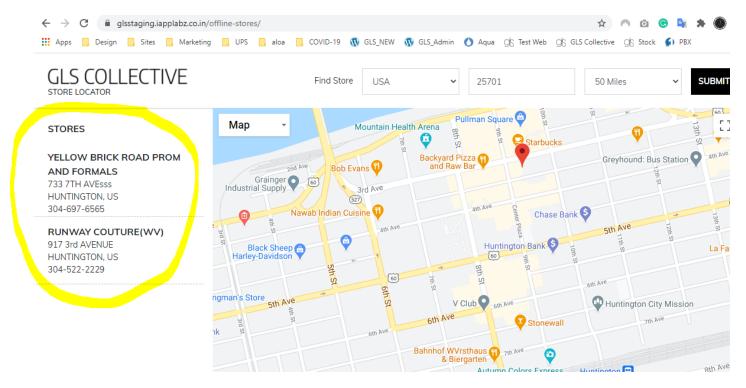
# GLS COLLECTIVE NEW WEBSITE - 9/29/2020

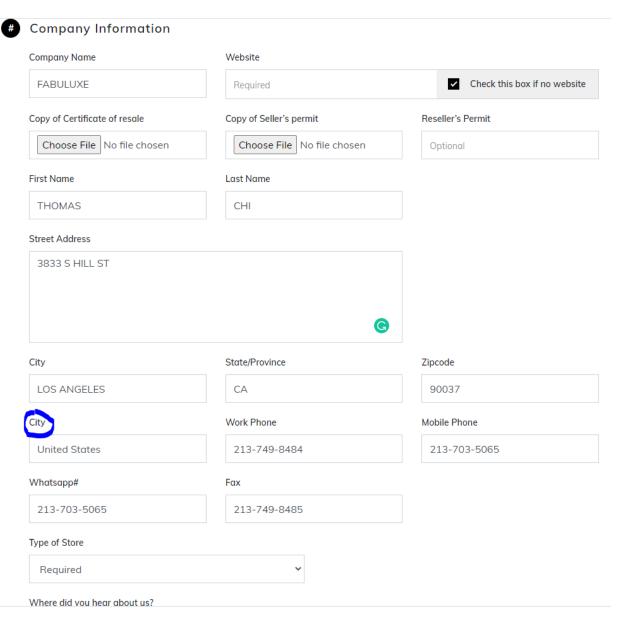
#### 10. Store Locator

- Hide left column (Circled in yellow) for US Domestic Stores. It is only for International stores.
- Update map design as shown in the mockup.
- There are only two stores in the test data, so I can't test any more.



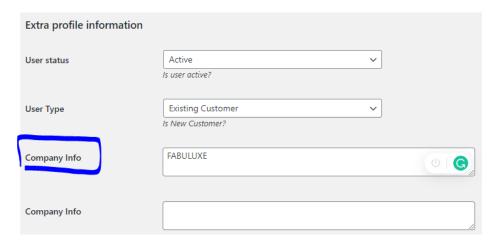
#### 11. Registration Page

- Email validation button is missing
- Change to Optional: Copy of Certificate of Resale, Copy of Seller's Permit, Whatsapp#, Fax
- Type of Store: Physical Retail Store, Online Retail Store, Both
- City (Circled in Blue) >> Country (Select from drop-down list)
- Street Address: Change it to Street Address1 & Street Address2



### 12. Admin - Users - Edit View

- Add <u>Customer Code</u> field just below <u>Roll</u> and display it on the customer list. Code will be 9-digit numbers that will match the customer with our management program data.
- Company Info >> Company Name



- <u>Display name publicly as</u> should always be <u>First Name & Last Name</u>. Make <u>First Name & Last Name</u> default.

## 13. Admin – Users – List View

- Display Fields: Username, Customer Code, Name, Email, Role, Status (Active/Inactive), Posts, Last Update
- Display Order: Recent Update(new customer account) is on the top.
- Able to search by code, name, email, and role